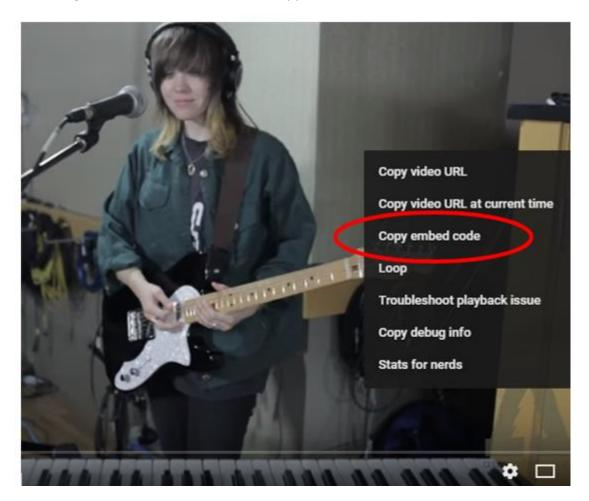
## How do I embed a video into a Moodle course?

## Copy the embed code

- 1. Find your video on a website
- 2. Right click on the video and select: Copy embed code. Make sure the advert has finished playing!!



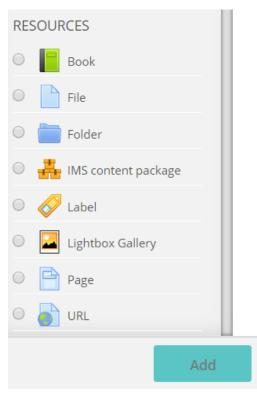
## Adding a Label

- 1. Open your course
- 2. Turn editing on

Turn editing on

- 3. Go the section you would like to add the Label
- 4. Click: Add an activity or resource
  - + Add an activity or resource

5. Select: Label and click: Add

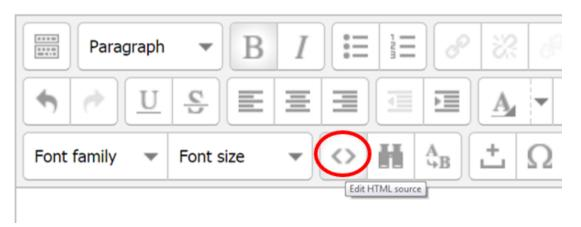


6. Open the Toolbar



7. Select: Edit HTML source

## Label text



8. Right-click and paste the embed code, click: Update



9. Click: Save and return to course

Save and return to course